## Cloud microphysics Claudia Emde

### Meteorological Institute, LMU, Munich, Germany

## WS 2011/2012

・ロト ・御ト ・モト ・モト

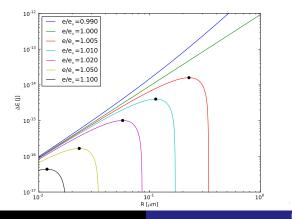
## **Overview of cloud physics lecture**

- Atmospheric thermodynamics
  - gas laws, hydrostatic equation
  - 1st law of thermodynamics
  - moisture parameters
  - adiabatic / pseudoadiabatic processes
  - stability criteria / cloud formation
- Microphysics of warm clouds
  - nucleation of water vapor by condensation
  - growth of cloud droplets in warm clouds (condensation, fall speed of droplets, collection, coalescence)
- Microphysics of cold clouds
  - homogeneous nucleation
  - heterogeneous nucleation
  - contact nucleation
  - crystal growth (from water phase, riming, aggregation)
  - formation of precipitation
- Observation of cloud microphysical properties
- Parameterization of clouds in climate and NWP models

### Energy difference due to formation of droplet

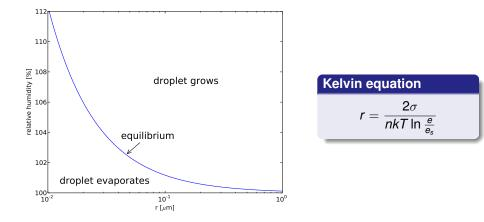
 $\Delta E$  = surface energy of droplet - Gibbs free energy due to condensation

$$\Delta E = 4\pi R^2 \sigma - rac{4}{3}\pi R^3$$
nkT ln  $rac{e}{e_s}$ 

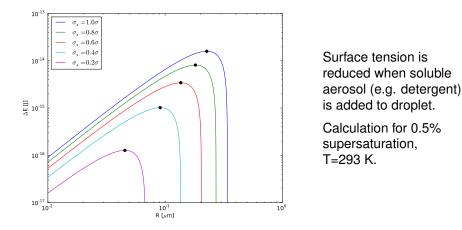


Cloud microphysics

## Kelvin equation



### Impact of surface tension on energy balance



### Effect of solute concentration on surface tension

- sugars have little or no effect
- inorganic salts increase surface tension
- surfactants and alcohols decrease surface tension

Question: Why do salts also act as condensation nuclei?

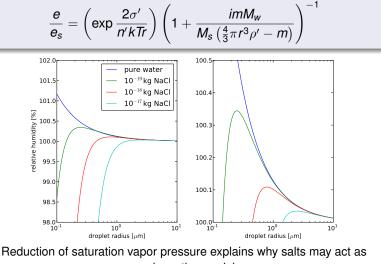
## **Raoult's law**

Vapor pressure of an ideal solution depends on mole fraction of the component present in the solution

$$\frac{e'}{e} = f$$

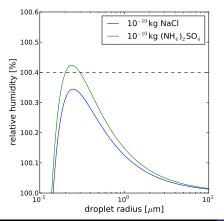
- e' saturation water vapor pressure adjacent to solution droplet containing a mole fraction *f* of pure water
- *e* saturation water vapor pressure adjacent to pure water droplet
- f number of moles of pure water divided by total number of moles
- $\Rightarrow$  saturation water vapor pressure is reduced when aerosol is solved in droplet

### Köhler curves



### Köhler curves

$$\frac{e}{e_s} = \left(\exp\frac{2\sigma'}{n'kTr}\right) \left(1 + \frac{imM_w}{M_s\left(\frac{4}{3}\pi r^3\rho' - m\right)}\right)^{-1}$$



At 0.4% supersaturation of the ambient air, the solution droplet containing NaCl becomes activated, the solution droplet containing the same mass of  $(NH_4)_2SO_4$  remains unactivated (haze droplet)  $\Rightarrow$  NaCl more efficient condensation nucleus than  $(NH_4)_2SO_4$ 

10:

 $im/M_{e} = 10^{-1}$ 

 $im/M_{e} = 10^{-1}$ 

## Growth rate and size distribution

- growing droplets consume water • vapor faster than it is made available by cooling and supersaturation decreases
- haze droplets evaporate, activated droplets continue to grow by condensation

#### growth rate of water droplet

$$\frac{dr}{dt} = G_l S \frac{1}{r}$$

- smaller droplets grow faster than larger droplets
- sizes of droplets in cloud become increasingly uniform. approach monodisperse distribution




Fig. 6.16 Theoretical computations of the growth of cloud condensation nuclei by condensation in a parcel of air rising with a speed of 60 cm s<sup>-1</sup>. A total of 500 CCN cm<sup>-1</sup> was assumed with im/M, values [see Eq. (6.8)] as indicated. Note how the droplets that have been activated (brown, blue, and purple curves) approach a monodispersed size distribution after just 100 s. The variation with time of the supersaturation of the air parcel is also shown (dashed red line). [Based on data from J. Meteor. 6, 143 (1949).] Figure from Wallace and Hobbs

Cloud microphysics

Supersaturation (%)

0.01

100

## Sizes of cloud droplets

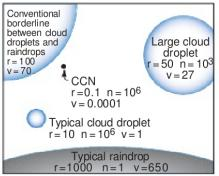


Figure from Wallace and Hobbs

 growth by condensation alone can not produce raindrops with radii of several mm !

## **Collision efficiency**

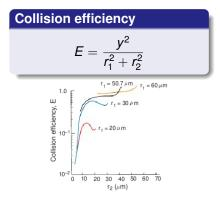


Fig. 6.20 Calculated values of the collision efficiency, E, for collector drops of radius r<sub>1</sub> with droplets of radius r<sub>2</sub>. [Adapted from H. R. Pruppacher and J. D. Klett, *Microphysics of Clouds and Precipitation*, Kluwer Academic Pub., 1997, Fig. 14-6, p. 584, Copyright 1997, with kind permission of Springer Science and Business Media. Based on *J. Atmos. Sci.* **30**, 112 (1973).]

Figure from Wallace and Hobbs

- E increases when size of collector drop r<sub>1</sub> increases
- *E* small for  $r_1 < 20 \mu m$
- r<sub>1</sub> ≫ r<sub>2</sub>: E small because small droplets follow streamlines around collector drop
- *E* increases with increasing  $r_2$  until  $r_2/r_1 \approx 0.6-0.9$
- r<sub>2</sub>/r<sub>1</sub> >0.6–0.9: *E* decreases because relative velocity between droplets becomes small
- r₂/r₁ ≈1: strong interaction between droplets, *E* increases again

### Coalescence

### Coalescence: Droplet is captured when it collides with larger droplet




Fig. 6.21 (a) A stream of water droplets (entering from the right), about 100  $\mu$ m in diameter, rebounding from a plane surface of water. (b) When the angle between the stream of droplets and the surface of the water is increased beyond a critical value, the droplets coalesce with the water. [Photograph courtesy of P. V. Hobbs.]

Figure from Wallace and Hobbs

### Coalescence

- droplets are not always captured, they may bounce off one another
- this happens because air becomes trapped between surfaces and droplets deform without touching
- droplet may rebound on cushion of air
- if cushion of air is squeezed out before rebounce occurs, droplets touch ⇒ Coalescence occurs

Diffusional growth

### **Coalescence efficiency**

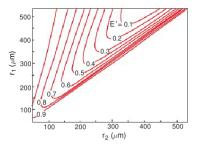


Fig. 6.22 Coalescence efficiencies E' for droplets of radius r<sub>2</sub> with collector drops of radius r<sub>1</sub> based on an empirical fit to laboratory measurements. [Adapted from J. Atmos. Sci. 52, 3985 (1995).]

Figure from Wallace and Hobbs

### **Coalescence efficiency**

E'=fraction of collisions that result in coalescence

- E' large for  $r_2 \ll r_1$
- E' initially decreases as r<sub>2</sub> increases
- as r<sub>2</sub> approaches r<sub>1</sub>, E' increases sharply

## **Coalescence efficiency**

Explanation:

- whether coalescence occurs depends on relative magnitude of impact energy to surface energy of water
- energy ratio provides measure of deformation of collector drop due to impact
- this determines how much air is trapped
- maximum tendency for bouncing at intermediate size ratio

Remark: E' increases in presence of electric field



### **Continuous collection model**

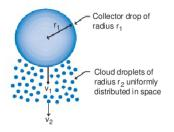


Fig. 6.23 Schematic illustrating the continuous collection model for the growth of a cloud drop by collisions and coalescence. Floure form Wallace and Hobbs

- collector drop with radius r<sub>1</sub> and terminal velocity v<sub>1</sub>
- drop falls in still air through cloud of equal sized droplets with r<sub>2</sub> and v<sub>2</sub>
- droplets are uniformly distributed and collected uniformly by all collector drops of a given size

### Deformation of falling drops and fragmentation




Figure 1 Topological changes of Alling drops and fragmentation. To prove series of events of the fragmentation of a d<sub>0</sub> = 6 mm water drop falling in an ascending stream of 1 mm. The time interval between such images 1.0 ± 4.7 m. The succence shows far the full falling in an ascending stream of 1 mm. The time interval is the time interval of the destabilization of the rim itself (highlight in the inself), and the display of the destabilization of the rim itself (highlight in the inself), eading to disploited drops stirtly display is Middler our as interval is set in the initial dimons of the the bat phickness (N). To radue X(2) and have (X), and the final drops start display is Middler our assistence of the set in the applications. The super start have graves the have graves and the radue of the set in the set in

Figure from Villermaux and Bossa (2009)

# Gap between condensational and collectional growth

- condensational growth
  - slows appreciably as droplet radius approaches  $\sim 10 \mu m$
  - tends to produce monodisperse size distribution
  - droplets then have similar fall speeds  $\Rightarrow$  collisions become unlikely
- collectional growth
  - conditions: a few reasonably efficient collector drops (i.e. r> 20μm) cloud deep enough and contains sufficient amount of water
- Question 1: How do the collector drops initially form

Diffusional growth

Collectional growth

Raindrops

### **Continuous collection model**

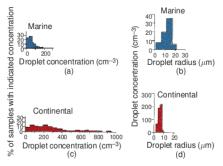


Fig. 6.7 (a) Percentage of marine cumulus clouds with indicated droplet concentrations. (b) Droplet size distributions in a marine cumulus cloud. (c) Percentage of continental cumulus clouds with indicated droplet concentrations. (d) Droplet size distributions in a continental cumulus cloud. Note change in ordinate from (b). [Adapted from P. Squires, "The microstructure and colloidal stability of warm clouds. Part I– The relation between structure and stability," *Tellus* **10**, 258 (1958). Permission from Blackwell Publishing Ltd.] Figure from Wallace and Hobbs Question 2: How do the broad size distributions form that are commonly measured?

## Giant cloud condensation nuclei (GCCN)

GCCN are wettable particles with radius  $> 3\mu m$  $\Rightarrow$  may act as embryos for formation of collector drops

- 1 GCCN/I can account for formation of precipitation sized particles, even in continental clouds
- 0.1–10 GCCN/I may transform non-precipitating stratocumulus cloud into precipitating cloud

### **Turbulence**

### Effect of turbulence on droplet growth

- turbulence enhances collision efficiency
- turbulence produces fluctuations in supersaturation and thereby enhances condensational growth

### Example: inhomogeneous mixing

finite blobs of unsaturated air mix with nearly saturated blobs

- $\Rightarrow$  evaporation of some droplets of all sizes
- $\Rightarrow$  overall concentration of droplets reduced
- $\Rightarrow$  remaining drops may grow faster

Diffusional growth

### **Turbulence**

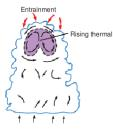


Fig. 6.12 Schematic of entrainment of ambient air into a small cumulus cloud. The thermal (shaded violet region) has ascended from cloud base. [Adapted from J. Atmas. Sci. 45, 3957 (1988).]

Figure from Wallace and Hobbs

- downdrafts are formed when saturated air near cloud top mixes with dry environmental air:
  - evaporation of drops produces cooling, cool air descends
- Larger drops may be mixed into downdrafts from surrounding undiluted air
- when downdraft is transformed to updraft, larger droplets will further increase in size
- with sufficient entrainment of air and vertical cycling, a broad droplet size spectrum may be produced

### **Radiative broadening**

- when droplet grows by condensation, it is warmer than environmental air ⇒ droplet will lose heat by radiation
- saturation vapor pressure of droplet is lower, and droplet grows faster than predicted if radiation is neglected
- loss of heat by radiation proportional to surface area of droplet, therefore radiation effect greater the larger the drop
- radiation enhances growths of potential collector drops

### **Stochastic collection**

#### continuous collection model

- collector drop collides in continuous and uniform fashion with smaller cloud droplets which are uniformly distributed in space
- therefore collector drops of the same size grow at the same rate if they fall through the same cloud of droplets

### stochastic (statistical) collection model

 treats collisions as individual events, distributed statistically in time and space

### **Stochastic collection**

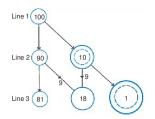
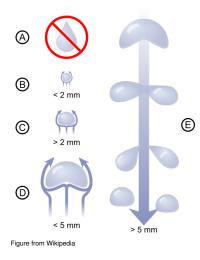


Fig. 6.24 Schematic diagram to illustrate broadening of droplet sizes by statistical collisions. [Adapted from J. Atmos. Sci. 24, 689 (1967).] Foure from Wallace and Hobbs

- Line 1: 100 droplets start at the same size
- Line 2: after some time 10 droplets have collided with other droplets
- Line 3: second collisions produce 3 sizes

Stochastical model results in broad size distributions

### Shape of raindrops



- as raindrop size increases it becomes flattened, gradually changes shape from spherical to increasingly parachute
- if initial radius > 2.5mm parachute becomes inverted bag with toroidal ring of water around lower rim
- when drop bursts to produce fine spray of droplets, toroidal ring breaks up into large drops

### **Collision between raindrops**

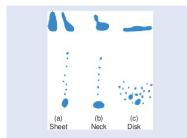


Fig. 6.27 Schematic illustrations of three types of breakup following the collision of two drops. [Adapted from J. Atmos. Sci. 32, 1403 (1975).]

Figure from Wallace and Hobbs

breakup by collisions more likely than bag breakup ? probabilities of 3 main types of breakup following collision

- sheets: 55%
- necks: 27%
- disks: 18%

## Size distribution of raindrops

Measurements of the size distribution of raindrops that reach the ground can often be fitted to the same size distribution function:

### Marshall-Palmer distribution

 $N(D) = N_0 \exp{-\Lambda D}$ 

N(D)dD – number of drops per unit volume with diameters between D and D + dD $N_0$  and  $\Lambda$  – empirical fitting parameters

 $N_0$  almost const.,  $\Lambda$  varies with rainfall rate

### Size distribution of raindrops



ARTICLES PUBLISHED ONLINE: 20 JULY 2009 | DOI: 10.1038/NPHY51340

## Single-drop fragmentation determines size distribution of raindrops

Emmanuel Villermaux<sup>1,2\*</sup> and Benjamin Bossa<sup>1</sup>

Like many natural objects, raindrops are distributed in size. By extension of what is known to occur inside the clouds, where small droplets grow by accretion of vapour and coalescence, raindrops in the falling rain at the ground level are believed to result from a complex mutual interaction with their neighbours. We show that the raindrops' polydispersity, generically represented according to Marshall–Palmer's law (1948), is quantitatively understood from the fragmentation products of non-interacting, isolated drops. Both the drops' size distribution, and its parameters are related from first principles to the dynamics of a single drop deforming as it falls in air, ultimately breaking into a dispersion of smaller fragments—containing the whole spectrum of sizes observed in rain. The topological change from a big drop into smaller stable fragments—the raindrops—is accomplished within a timescale much shorter than the typical collision time between the drops.

### Current cloud research

Cloud research at Schneefernerhaus (Zugspitze), DLR Oberpfaffenhofen, KIT Karlsruhe and MPI Göttingen

Film: "Rätsel am Himmel: Was Forscher aus den Wolken lesen" BR, 6.11.2011, 23:15, Faszination Wissen http://www.br.de/fernsehen/bayerisches-fernsehen/ sendungen/faszination-wissen/fawi-wolken100.html